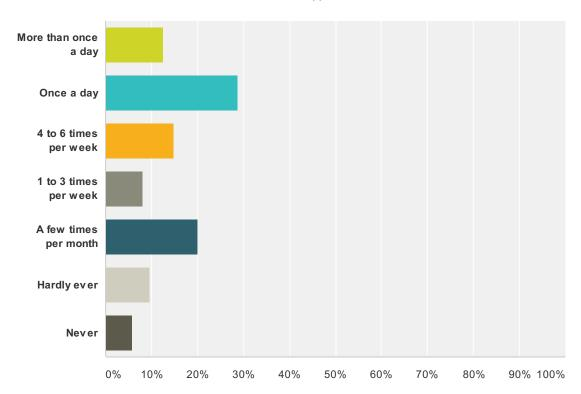
Q1 On average, how often do you go for a walk in Burnham Beeches with one or more dogs?

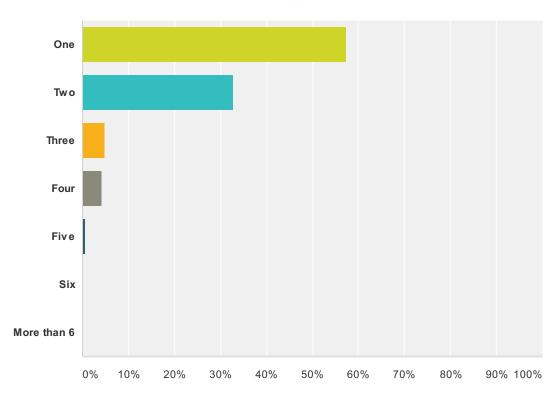
Answered: 135 Skipped: 30



swer Choices	Responses	
More than once a day	12.59%	17
Once a day	28.89%	39
4 to 6 times per week	14.81%	20
1 to 3 times per week	8.15%	11
A few times per month	20.00%	27
Hardly ever	9.63%	13
Never	5.93%	8
tal		135

Q2 On those walks, on average how many dogs do you have with you?

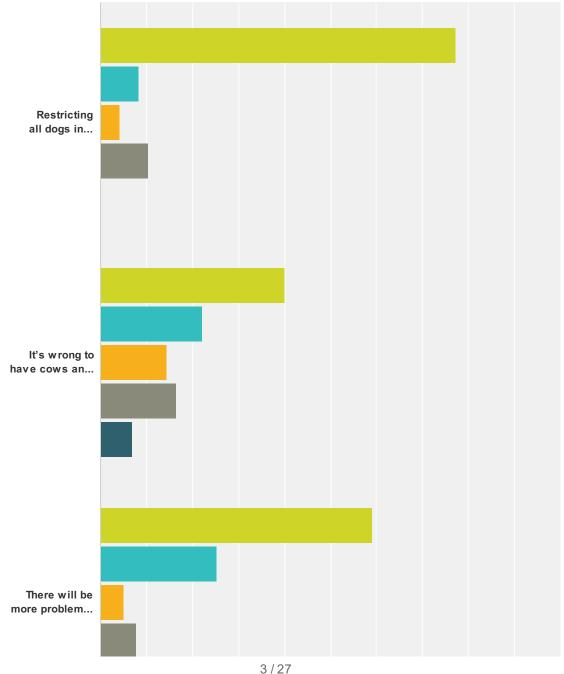
Answered: 143 Skipped: 22



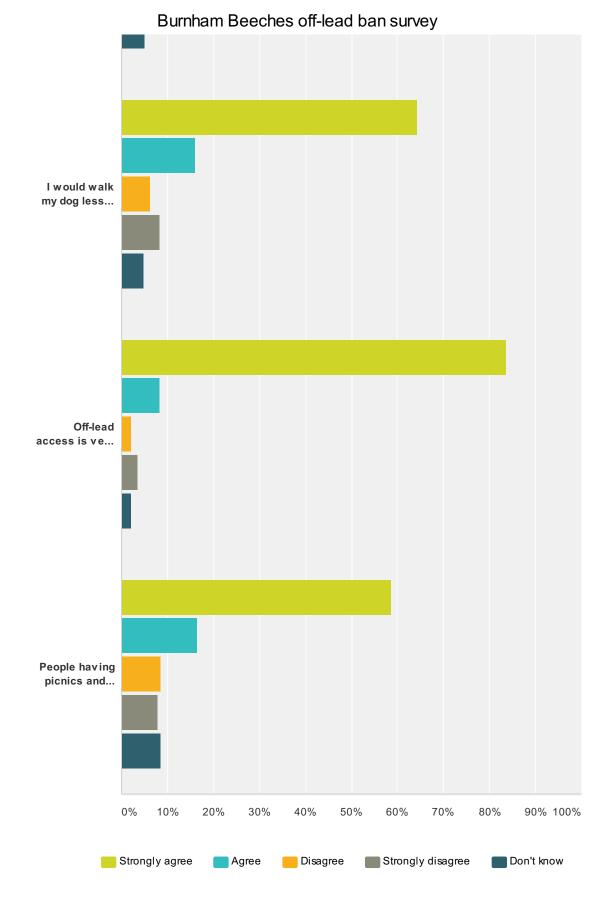
Answer Choices	Responses	
One	57.34%	82
Two	32.87%	47
Three	4.90%	7
Four	4.20%	6
Five	0.70%	1
Six	0.00%	0
More than 6	0.00%	0
Total		143

Q3 The Corporation of London wants a year-round ban on off-lead dogs on nearly two-thirds (59%) of Burnham Beeches by 2015. If you don't comply, rangers will be instructed to give you an on-the-spot fine of up to £80 or face a £1,000 penalty in court. Off-lead dog walking will only be allowed in the area between Halse Drive / Sir Henry Peeks Drive and Farnham Common. Please select which option best reflects your views on the following statements:

Answered: 146 Skipped: 19



Burnham Beeches off-lead ban survey I would rather risk paying ... I am prepared to contact m... I will warn other dog... I would attend a peaceful...

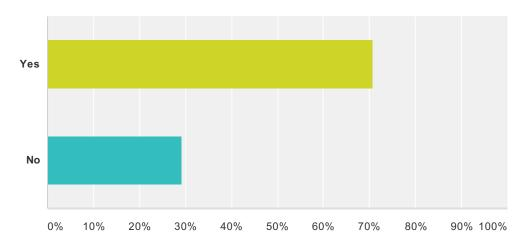


	Strongly agree	Agree	Disagree	Strongly disagree	Don't know	Total
Restricting all dogs in this way is unjustified	77.24%	8.28%	4.14%	10.34%	0.00%	
	112	12	6	15	0	145

It's wrong to have cows and ponies grazing in the designated off-lead	40.00%	22.07%	14.48%	16.55%	6.90%	
	58	32	21	24	10	14:
area	30	32	2.1	24	10	143
There will be more problems if you concentrate off-lead dogs in a	59.15%	25.35%	4.93%	7.75%	2.82%	
smaller area	84	36	7	11	4	14:
I would rather risk paying an £80 fine than comply with the off-lead	22.70%	19.86%	26.95%	20.57%	9.93%	
ban	32	28	38	29	14	14
I am prepared to contact my local councillor and/or MP to complain	55.24%	24.48%	4.90%	8.39%	6.99%	
about the off-lead ban		35	7	12	10	14
I will warn other dog walkers about the off-lead ban	62.94%	23.78%	2.10%	5.59%	5.59%	
·	90	34	3	8	8	14
I would attend a peaceful protest dog walk to show my opposition to	59.29%	21.43%	6.43%	7.86%	5.00%	
the off-lead ban	83	30	9	11	7	14
I would walk my dog less often at Bumham Beeches if this off-lead	64.34%	16.08%	6.29%	8.39%	4.90%	
ban is imposed	92	23	9	12	7	14
Off-lead access is very important to me	83.80%	8.45%	2.11%	3.52%	2.11%	
	119	12	3	5	3	14
People having picnics and playing games in the open areas by the	58.57%	16.43%	8.57%	7.86%	8.57%	
main car park will be more disturbed by dogs if this is a designated off-lead area	82	23	12	11	12	14

Q4 Have you used the café within Burnham Beeches in the last 12 months?

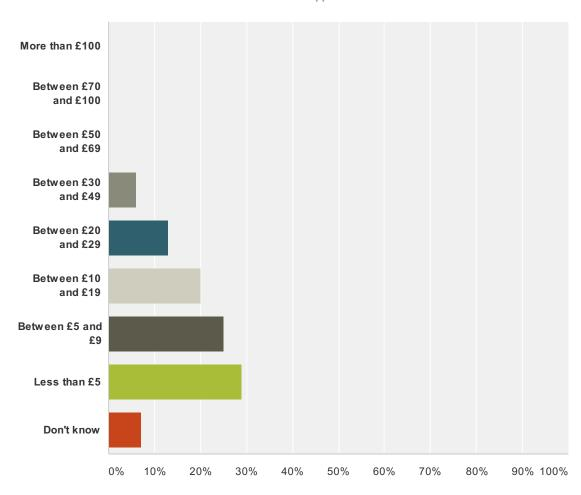
Answered: 154 Skipped: 11



Answer Choices	Responses	
Yes	70.78%	109
No	29.22%	45
Total		154

Q5 On average, how much per week do you currently spend in the café at Burnham Beeches?

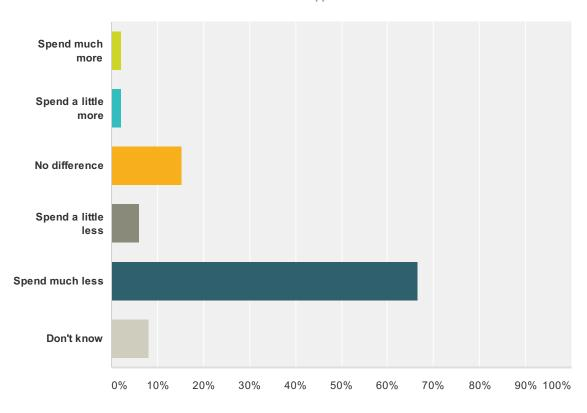
Answered: 100 Skipped: 65



swer Choices	Responses	
More than £100	0.00%	0
Between £70 and £100	0.00%	0
Between £50 and £69	0.00%	0
Between £30 and £49	6.00%	6
Between £20 and £29	13.00%	13
Between £10 and £19	20.00%	20
Between £5 and £9	25.00%	25
Less than £5	29.00%	29
Don't know	7.00%	7
tal		100

Q6 If the off-lead ban goes ahead, how would that affect what you spend in the Burnham Beeches café in the future?

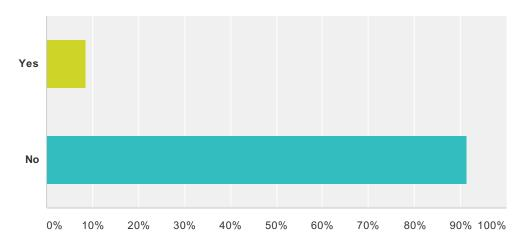
Answered: 99 Skipped: 66



Answer Choices	Responses	
Spend much more	2.02%	2
Spend a little more	2.02%	2
No difference	15.15%	15
Spend a little less	6.06%	6
Spend much less	66.67%	66
Don't know	8.08%	8
- Total		99

Q7 Have you bought an annual car parking season ticket for Burnham Beeches in the last 12 months?

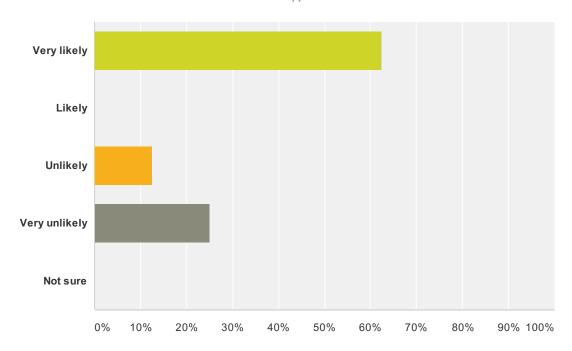




Answer Choices	Responses	
Yes	8.50%	13
No	91.50%	140
Total		153

Q8 If the planned off-lead ban goes ahead, how likely are you to buy another season ticket for car parking at Burnham Beeches?

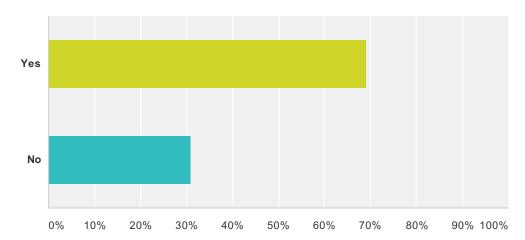
Answered: 8 Skipped: 157



Answer Choices	Responses
Very likely	62.50% 5
Likely	0.00% 0
Unlikely	12.50% 1
Very unlikely	25.00% 2
Not sure	0.00%
Total	8

Q9 Have you paid for car parking or made a donation using the ticket machines at Burnham Beeches in the last 12 months?

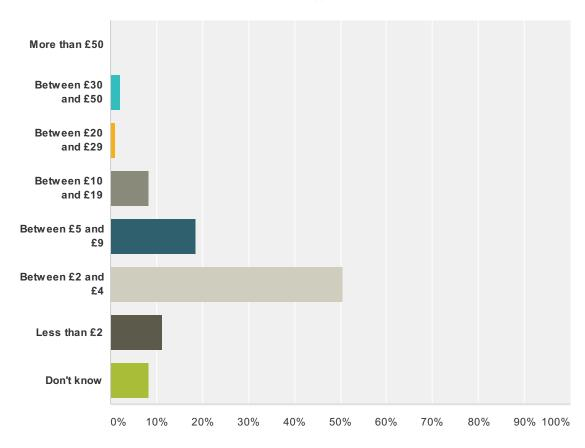
Answered: 149 Skipped: 16



Answer Choices	Responses	
Yes	69.13%	103
No	30.87%	46
Total		149

Q10 On average, how much per week do you currently spend on parking or donations using the ticket machines in Burnham Beeches car parks?

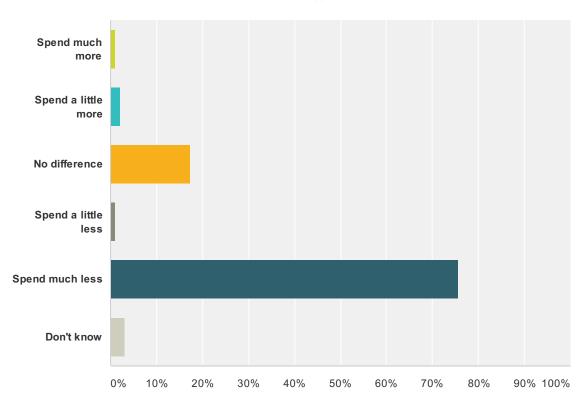
Answered: 97 Skipped: 68



Answer Choices	Responses	
More than £50	0.00%	0
Between £30 and £50	2.06%	2
Between £20 and £29	1.03%	1
Between £10 and £19	8.25%	8
Between £5 and £9	18.56%	18
Between £2 and £4	50.52%	49
Less than £2	11.34%	11
Don't know	8.25%	8
Total		97

Q11 If the off-lead ban goes ahead, how much would that change what you spend on car parking or donations using the ticket machines in Burnham Beeches car parks?

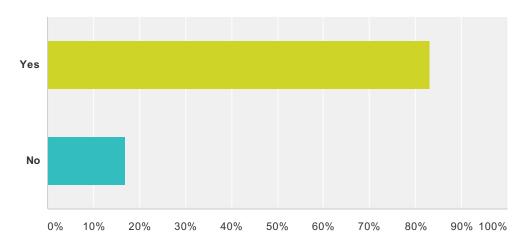
Answered: 98 Skipped: 67



Answer Choices	Responses	
Spend much more	1.02%	1
Spend a little more	2.04%	2
No difference	17.35%	17
Spend a little less	1.02%	1
Spend much less	75.51%	74
Don't know	3.06%	3
Total		98

Q12 If the off-lead ban goes ahead, would you walk your dog(s) more frequently in other places instead?

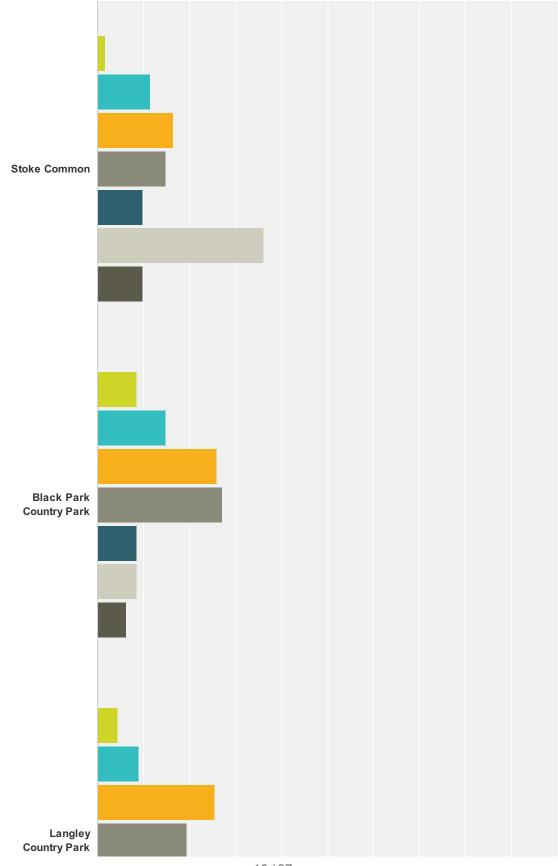
Answered: 147 Skipped: 18



Answer Choices	Responses	
Yes	82.99%	122
No	17.01%	25
Total		147

Q13 Where would you walk you dog(s) instead, and how often, if the off-lead ban is imposed at Burnham Beeches?

Answered: 106 Skipped: 59



Burnham Beeches off-lead ban survey Littleworth Common Church Wood, Hedgerley

Burnham Beeches off-lead ban survey Playing fields / recreation... Upton Court Park, Slough Public paths across farmland

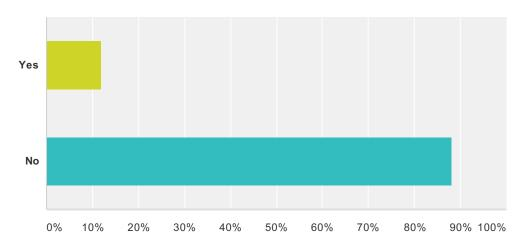
Burnham Beeches off-lead ban survey Farnham Common / Brockhurst... Public paths across golf... Public paths in private...

Burnham Beeches off-lead ban survey Bridleways and tracks share... Jubilee River path Thames path 0% 10% 20% 30% 40% 50% 60% 70% 80% 90% 100% Every day 4 to 6 times per week 1 to 3 times per week Hardly ever A few times per month Never Don't know 20/27

	Every day	4 to 6 times per week	1 to 3 times per week	A few times per month	Hardly ever	Never	Don't know	Tota
Stoke Common	1.64%	11.48%	16.39%	14.75% 9	9.84% 6	36.07% 22	9.84% 6	6
Black Park Country Park	8.64% 7	14.81% 12	25.93% 21	27.16% 22	8.64% 7	8.64% 7	6.17% 5	8
Langley Country Park	4.48% 3	8.96% 6	25.37% 17	19.40% 13	16.42%	16.42%	8.96% 6	(
Littleworth Common	1.92%	1.92%	7.69%	9.62% 5	15.38% 8	38.46% 20	25.00%	,
Church Wood, Hedgerley	1.82%	1.82%	12.73%	16.36% 9	9.09% 5	41.82% 23	16.36% 9	
Playing fields / recreation grounds	20.00% 13	15.38%	20.00% 13	12.31% 8	6.15% 4	21.54% 14	4.62% 3	
Upton Court Park, Slough	0.00% 0	0.00%	10.20% 5	4.08%	10.20% 5	59.18% 29	16.33% 8	
Public paths across farmland	18.75%	9.38% 6	18.75%	17.19%	10.94% 7	15.63%	9.38% 6	
Farnham Common / Brockhurst Wood	5.45%	3.64%	10.91%	14.55%	12.73%	38.18% 21	14.55% 8	
Public paths across golf courses	14.29% 8	3.57%	10.71%	16.07% 9	12.50% 7	33.93% 19	8.93% 5	
Public paths in private woods	16.42%	8.96% 6	22.39% 15	23.88% 16	5.97% 4	16.42%	5.97% 4	
Bridleways and tracks shared with horse riders and cyclists	13.79% 8	6.90% 4	20.69%	18.97%	10.34% 6	17.24% 10	12.07% 7	
Jubilee River path	3.08% 2	16.92%	26.15%	15.38%	9.23% 6	18.46%	10.77% 7	
Thames path	6.78%	8.47%	27.12%	15.25%	10.17%	16.95%	15.25%	

Q14 Do you have a paid job related to dogs – eg vet, dog walker, trainer?

Answered: 142 Skipped: 23



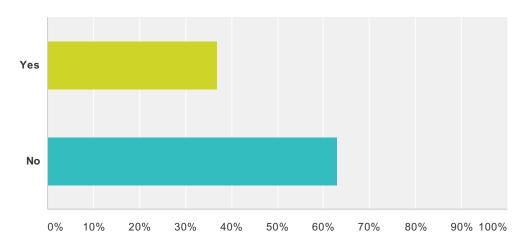
Answer Choices	Responses	
Yes	11.97%	17
No	88.03%	125
Total		142

Q15 Please briefly describe the nature of your paid work related to dogs:

Answered: 11 Skipped: 154

Q16 Would you like to be entered into a free draw for a pair of tickets to Discover Dogs at Earls Court (8-9 November 2014) or Crufts near Birmingham (5-8 March 2015)?





Answer Choices	Responses
Yes	36.88% 52
No	63.12% 89
Total	141

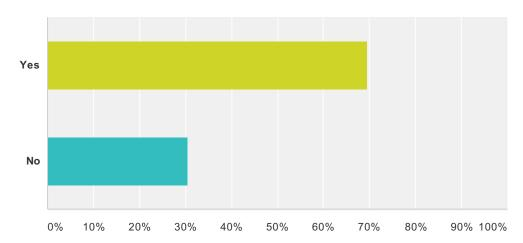
Q17 Please let us know how to contact you if you've won free tickets. Draw closes on 1 August 2014 - winners will be notified by 31 August 2014. Please note this information will not be used to identify your other answers in this survey

Answered: 46 Skipped: 119

Answer Choices	Responses	
Name	100.00%	46
Email	100.00%	46
Daytime phone number	86.96%	40

Q18 Are you willing to be contacted again on this issue to help protect access for responsible dog walkers at Burnham Beeches and surrounding areas?

Answered: 138 Skipped: 27



Answer Choices	Responses	
Yes	69.57%	96
No	30.43%	42
Total		138

Q19 Please let us know how to contact you about access issues in and around Burnham Beeches. Please note this information will not be used to identify your other answers in this survey

Answered: 86 Skipped: 79

Answer Choices	Responses	
Name	100.00%	86
Email	98.84%	85
Daytime phone number	84.88%	73